

Colonoscopy Bowel Preparation Instructions

PLENVU[®]

IMPORTANT If the bowel is not clean when you arrive to the procedures unit, rather than giving you an incomplete and poor examination, your procedure will need to be rescheduled.



DISCUSS MEDICATIONS and any health conditions you have with your doctor. Your doctor will provide instructions for how to appropriately adjust your medications prior to your procedure. Instructions may include the following changes:

- Stop medications that are for diarrhea (Imodium[®], Kaopectate[®]) or that contain iron 7 days prior to your procedure.
- You will need to temporarily discontinue blood thinners prior to your procedure. The length of time to stop your medication depends on the drug you are taking. Please consult your prescribing doctor.
- If you are diabetic, your medications may need to be adjusted. Please consult your prescribing doctor.
- Take your usual morning medications (including blood pressure medications), at least 4 hours prior to your procedure with a small amount of water.



SCHEDULE your colonoscopy. Please call our Patient Communication Center (PCC) at 310-825-7540 to schedule your colonoscopy if it was not scheduled for you at your clinic appointment. Note: The PCC may also call you to schedule the procedure.

LOCATION Your colonoscopy will likely take place at one of the UCLA procedure locations listed on the last page.



ARRANGE for a friend or family member to drive you home after the colonoscopy, as you will still be drowsy from sedation and it is unsafe to drive.

- You must have an adult accompany you home the day of your procedure, even if you take a cab. The medical procedure staff must be able to contact whoever will accompany you. If this person cannot be confirmed prior to the procedure, your procedure will be rescheduled for your safety.
- You should not drive a car, operate machinery, or make any legal decisions until the day after your procedure.
- If you are unable to find a responsible adult to accompany you and need a ride for the procedure, you may utilize a non-emergency medical transport company providing "door-to-door" service. Door-to-door transport service provides assistance entering and exiting the vehicle and ensuring safe arrival inside their destination. Please bring the medical transport contact information with you the day of your procedure. Procedure Unit staff must be able to confirm this transportation upon admission, or your procedure may be canceled. You can call your insurance to find out about what options are available to you.



3 DAYS PRIOR to your procedure, **eat** a **LOW RESIDUE DIET**. A low residue diet limits high fiber foods.

HIGH FIBER FOODS TO AVOID INCLUDE:

- Whole grain breads, oatmeal/cereals, granola
- Nuts, seeds, raw/dried vegetables or fruit (NO salads)
- Beverages with pulp
- Nutritional supplements that contain fiber
- Pepper, beans, corn/popcorn

FOODS YOU MAY EAT INCLUDE:

- Cream of wheat/grits, white rice, and refined pastas/noodles
- Cooked fresh/canned vegetables
- Vegetables without seeds including asparagus, beets, carrots, mushrooms, green beans, and potatoes without skin
- Bananas, soft cantaloupe, honeydew, avocado
- Chicken, fish, beef, pork, tofu, eggs
- Margarine, butters/oils, smooth sauces and dressings
- Cakes, cookies, pudding, ice cream without nuts or seeds
- Hard candy, popsicles, yogurt and cheese

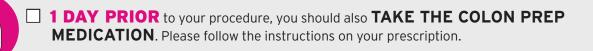


1 DAY PRIOR to your procedure, **eat** only a **CLEAR LIQUID DIET**. A clear liquid diet consists only of liquids that you would be able to read a newspaper through.

CLEAR LIQUID DIET INCLUDES:

- Water, mineral water
- Clear fruit juices without pulp (apple, white grape, white cranberry, lemonade, etc.)
- Clear carbonated and non-carbonated soft drinks or sports drinks
- Store-bought and >99% fat-free broth (chicken, beef, vegetable, or bone broth)
- Popsicles or gelatin (such as Jell-O)
- Coffee or tea (without milk or cream)

IMPORTANT If the bowel is not clean when you arrive to the procedures unit, rather than giving you an incomplete and poor examination, your procedure will need to be rescheduled.

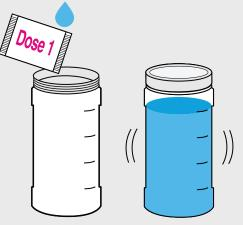


YOUR PREPARATION - PLENVU®

 You will receive a 16 oz. container 3 three pouches labeled "Dose 1", "Dose 2 Pouch A", and "Dose 2 Pouch B."

DRINKING YOUR BOWEL PREPARATION

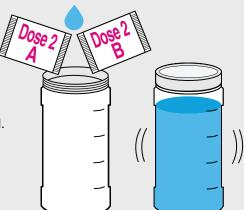
- Between 3-6 PM the night before your procedure
 - Add Dose 1 into the container with at least 16 ounces of water. Shake vigorously until it is completely dissolved.
 - Drink your solution slowly within 30 minutes.
 - Then, using your container, drink an additional two 16 ounces of water within an hour.





DRINKING YOUR BOWEL PREPARATION

- 6-8 hours before your procedure
 - Add Dose 2 (both Pouch A and Pouch B) in the container with at least 16 ounces of water. Shake vigorously until it is completely dissolved.
 - Drink your solution slowly within 30 minutes.
 - Then, using your container, drink an additional two 16 ounces of water within an hour.



WHAT TO EXPECT

- You will develop significant diarrhea after drinking the preparation. Plan to be near a bathroom. This is normal as it means the medication is working to clear stool from your colon.
- Most people feel mild bloating and mild abdominal cramps. This is normal. Drinking the prep medication more slowly and over a longer period of time can help alleviate these symptoms.
- A successful colon prep will cause you to have clear yellow ("tea-colored") liquid stools.
- Please finish your preparation regardless of your stool color.



STAY HYDRATED with at least 12 tall glasses (about 8-10 ounces each) of clear liquids throughout the day in addition to what you drink with your bowel prep medication to prevent dehydration.



4 HOURS BEFORE your procedure, you should STOP DRINKING ALL CLEAR LIQUIDS AND MEDICATIONS. This means that you should not have anything to eat or drink 4 hours before your colonoscopy and onward.

AFTER YOUR COLONOSCOPY PROCEDURE

You will spend time in our post-procedure unit where our nursing staff will monitor you. Once it is felt safe, you will be able to leave with your driver/ escort. You will receive a printed copy of your colonoscopy results for your own records. Once home, you may resume your normal diet and medications.



WHAT IS A COLONOSCOPY AND WHAT CAN I EXPECT DURING A COLONOSCOPY?

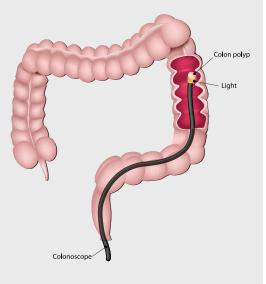
A colonoscopy is a procedure that allows your doctor to examine the inside of your lower digestive tract, also known as your colon and rectum. The procedure uses a colonoscope ("scope") – a long flexible tube with a light and camera at the end – to examine the inside lining of the colon. It allows the doctor performing the test to find and remove precancerous polyps and early colon cancers.

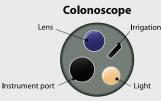
The day before the test, you will do a bowel prep to empty and clean your colon. The bowel prep includes a strong laxative and liquid diet. Following the directions of the bowel prep makes it easier for your doctor to detect polyps and other abnormalities during the colonoscopy.

Colonoscopy is performed in a hospital or medical clinic. Before the procedure starts, you will be given anesthesia or medication through an IV to make you comfortable. Then, the doctor will gently insert the colonoscope into the rectum and guide it through the entire colon.

Your doctor will take pictures and remove polyps along the way. He/she will then send the polyps to a lab for further testing. If a polyp cannot be removed, a sample may be taken. This is called a biopsy.

The colonoscopy usually takes 15 to 30 minutes to complete. Risks of colonoscopy include bleeding, infection, and perforation; however, complications occur in only 1 out of 1,000 colonoscopies at UCLA Health.





UCLA Health

UCLA Colonoscopy Procedure Locations

UCLA LOCATIONS

WESTWOOD

UCLA Medical Center 200 UCLA Medical Plaza (Check in 1 hour before procedure time) 200 UCLA Medical Plaza #320 Los Angeles, CA 90095

Ronald Reagan UCLA Medical Center

(Check in 2 hours before procedure time) 757 Westwood Plaza, Admissions, Room 1314 Los Angeles, CA 90095

NORTH HOLLYWOOD

North Hollywood (Check in 1 hour before procedure time) 4343 Lankershim Blvd #210 North Hollywood, CA 91602

SANTA CLARITA

Santa Clarita (Check in 1 hour before

procedure time) 27235 Tourney Rd #1100 Valencia, CA 91355

SANTA MONICA

UCLA Medical Center, Santa Monica

 Suite #1401 (Check in 1 hour before)
 Suite #G-314 (Check in 2 hours before)
 1250 16th St Santa Monica, CA 90404

TORRANCE

 Torrance / South Bay (Check in 1 hour before procedure time)
 2780 Skypark Dr #135 Torrance, CA 90505

WEST HILLS

(Check in 1 hour before procedure time) 7320 Woodlake Ave #320 West Hills, CA 91307

OTHER LOCATIONS

BURBANK

Providence Saint Josephs Health Center (Check in 1.5 hours before procedure time. Labs and

EKG done within 30 days) 501 S. Buena Vista St Burbank, CA 91505

ENCINO

Specialty Surgical Center Encino

(Check in 1 hour before procedure time) 16501 Ventura Blvd #103 Encino, CA 91436

SANTA CLARITA

Henry Mayo Newhall Memorial Hospital (Check in 1 hour before procedure time) 23845 McBean Pkwy Valencia, CA 91355

THOUSAND OAKS

 Los Robles Hospital (Check in 1 hour before procedure time)
 215 W. Janss Rd Thousand Oaks, CA 91360

Los Robles Surgicenter

(Check in 1 hour before procedure time) 2190 Lynn Rd #100 Thousand Oaks, CA 91360

TORRANCE

Pacific Endo Surgical Center

(Check in 1 hour before procedure time) 3445 Pacific Coast Highway #120 Torrance, CA 90505

WEST HILLS

 West Hills Hospital (Check in 2 hours before procedure time)
 7300 Medical Center Dr West Hills, CA 91307

WESTLAKE VILLAGE Specialty Surgical

Center Westlake

(Check in 1 hour before procedure time) 696 Hampshire Rd #100 Westlake Village, CA 91361